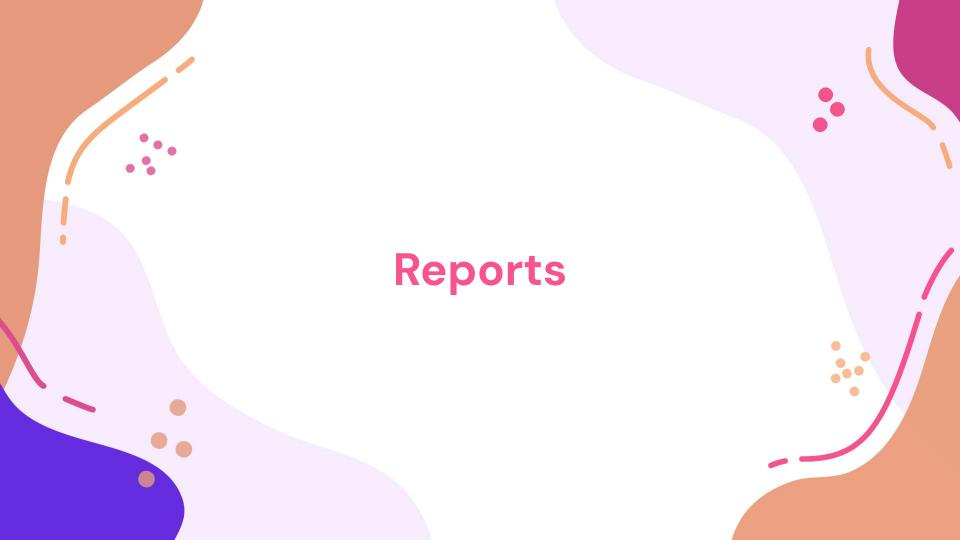


# MCS Edison – Check It Out: Elevate Your Program Performance with Edison Reporting

PRESENTED BY Robyn Riley



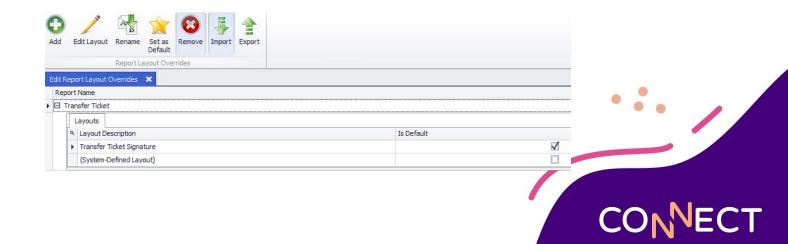
#### **Report Menu Configurations**

- Customizing Stock Reports
  - Set specific criteria
  - Change report title (this does not change the report name within the report itself)
- Add/Delete Report Sections
- Add/Delete Custom Reports
- Suppress Stock Reports
- Report Menu Configurations are assigned to users in Admin & Maintenance – Users

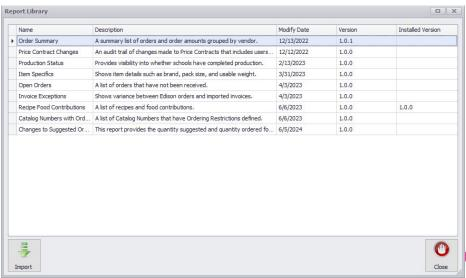


# **Report Layout Overrides**

- Create custom versions of stock reports
  - o Add, remove and move fields around
  - Save and name the new layout
  - Set new layout as default

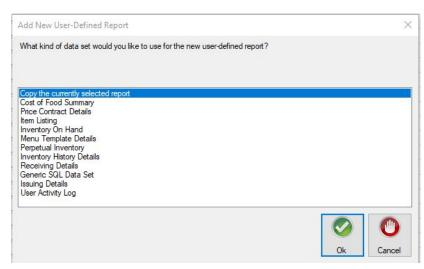


- Report Library
  - Import reports to your User Defined Reports list
  - Add the reports to your Report Menu Configurations as needed



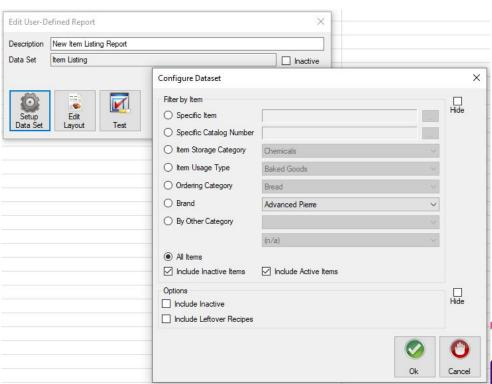


- Creating a new User Defined report
  - Use a predefined data set
  - Use a Generic SQL Data Set (SQL query)





Setup Data Set – set report criteria





Edit Layout – add fields, groups, sorting

